# Jacuzzi J-LX

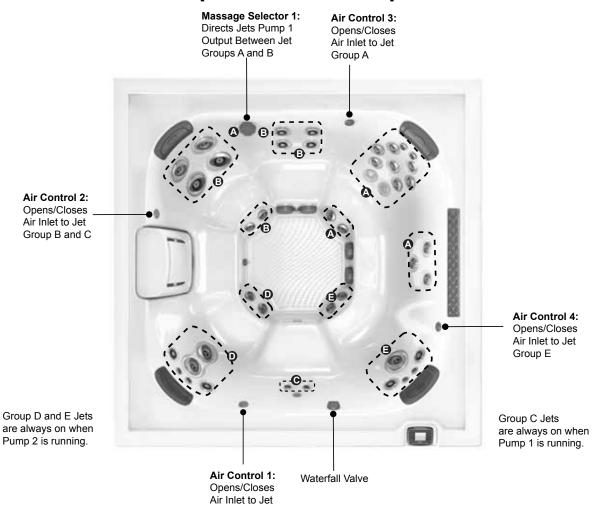
## **Specifications**

Seating Capacity	6-7
	91" x 91" x 34" (231 cm x 231 cm x 86 cm);
	For complete dimensions, see page 86
Dry Weight	7.0
Filled Weight (Spa Volume)	
Filled Weight (Average Fill)	5751
Water Capacity (Spa Volume)	
Water Capacity (Average Fill)	
	Solid state electronic controls with LED readout,
	programmable temperature, filtration, and heat cycles
Pump 1	North America (60 Hz): 1-Speed, 5.1 HP brake, 2.5 HP
1 Willip 1	continuous, 56 Frame
Export (50 Hz):	2-Speed, 2.0 HP continuous
	North America (60 Hz): 1-Speed, 5.1 HP brake, 2.5 HP continuous, 56 Frame
Export (50 Hz):	1-Speed, 2.0 HP continuous
Circulation Pump	Yes 8-hour
Total PowerPro® Jets	
	2 PowerPro® NX2, 2 PowerPro® RX, 2 PowerPro® FX Large Rotational,
Ocal A octs	2 PowerPro® FX
Soat Bilots	2 PowerPro® FX Large Rotational, 2 PowerPro® MX, 2 PowerPro® FX
Seat C Jets	
	2 PowerPro® NX2, 9 PowerPro® FX, 2 IR Light Therapy
Seat E Jets	
	2 PowerPro® NX2, 2 PowerPro® RX, 1 PowerPro® FX Large Rotational,
Jeat i Jets	2 PowerPro® FX
Seat G Jets	
Massage Selector	
	4, On/Off rocker switch air controller
	One ProClarity® 40 ft <sup>2</sup> filter cartridge and 1 ProClarity® depth load filter on 8-hour
water management system	circulation pump; one ProCatch® bag with ProClear® 60 ft filter; Floating Weir;
	Factory installed CLEARRAY Active Oxygen™ Clean Water System
Export (50 Hz):	Factory installed CLEARRAY Active Oxygen™ Clean Water System
	Two underwater light with 4 color modes, waterfall lights, exterior corner lights
	Modern Hardwood, Brushed Gray, Smoked Ebony
Acrylic Colors	
Headrests	
	One; Independent flow rate (on or off) adjustment powered by pump 1
	North America (60 Hz): 240 VAC@40A, 50A, or 60A
2100tiloai itoquii omontoi	Export (50 Hz): 230-240 VAC@1x32A, 1x20A/1x16A, or 1x16A/1x16A/1x16A,
	or suitably rated circuit breaker to comply with local electrical codes. Certain
	countries may require dual power inputs; two GFCI RCD breakers are required
	for this configuration.
Warranty*	North America (60 Hz): 10 Years Shell, 7 Years Shell Surface, 5 Years for Plumbing
······································	Component Leaks, 5 Years Equipment and Controls, 5 Years Cabinet, 2 Years Jets,
	2 Years Lights;
	Export (50 Hz): 10 Years Shell, 7 Years Shell Surface, 5 Years Plumbing
	Component Leaks, 5 Years Equipment and Controls, 5 Years Cabinet,
	2 Years Jets, 2 Years Lights
Audio System (Optional)	· · · · · · · · · · · · · · · · · · ·

<sup>\*(</sup>See Warranty Document for Specific Details)

## Jacuzzi J-LX

### **Operation/Seat Depths**



#### 41 Total Jets (plus 2 IR Light Therapy)





Power-Pro® RX Jets (8)



Power-Pro® FX Jets (18)



Power-Pro® FX Large Rotational Jets (5)



Power-Pro® MX Jets (2)



Jacuzzi® IR + Red Light Therapy Lights (2)

Spa Operation Subject to Change without Notice

### **Seat Depths**

A = 24.25" (61.60 cm) B = 21.13" (53.66 cm) C = 26.13" (66.36 cm)

D = 20.50" (52.07 cm) E = 26.81" (68.10 cm)


F = 25.00" (63.50 cm)

G = 26.31" (66.83 cm)

H = 18.00" (45.72 cm)

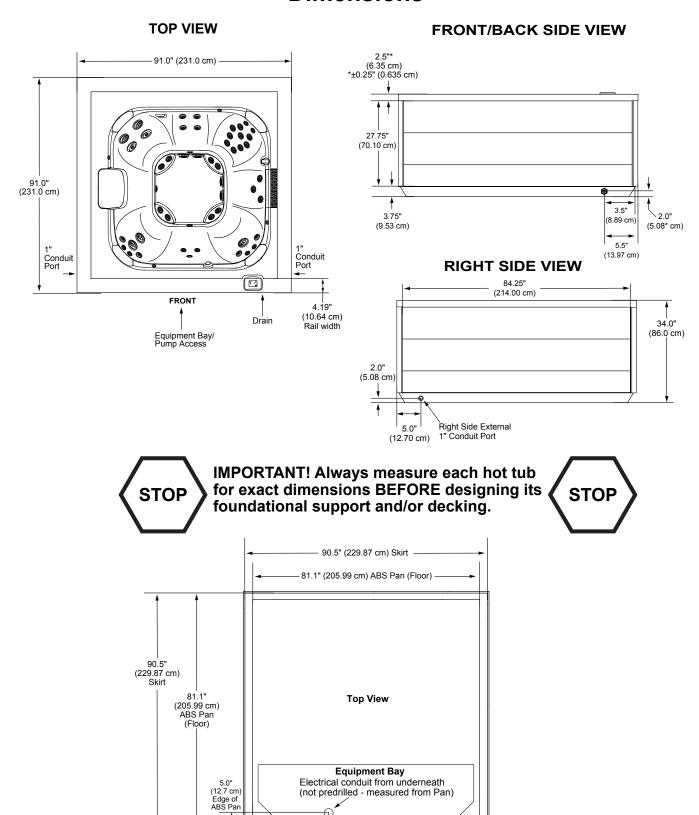
I = 31.00" (78.74 cm)

**Listed dimensions** represent distance from top of the deck to lowest point in seat. Tolerance ± 0.5" (1.27 cm).



## Jacuzzi J-LX

### **Dimensions**



Dimensions/specifications subject to change without notice. Tolerance ±0.5" (1.27 cm)

35.0" (88.9 cm) Edge of ABS Pan